



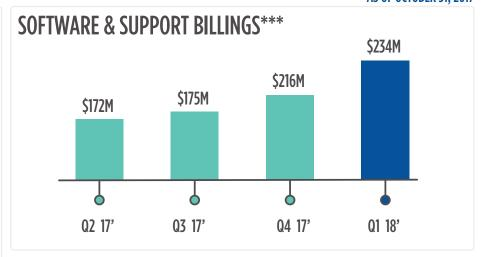
FORBES

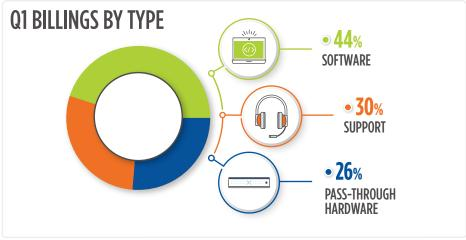
2 OF THE FORBES GLOBAL 5

5 OF THE FORBES GLOBAL 10

32 OF THE FORBES GLOBAL 50

60 OF THE FORBES GLOBAL 100

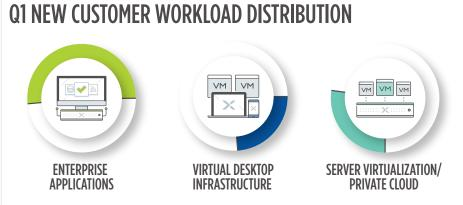












AHV ADOPTION AS %

OF NX NODES SOLD

^{*} Based on a rolling 4 gtr. average

^{**} Reconciliations between GAAP and non-GAAP financial measures and key performance measures are provided in the tables of the Q1 FY18 press release.

^{***} Calculated as Total Billings minus Cost of Hardware